

MECHANICAL THERMOSTAT FZK 011



> Adjustable temperature

> High switching capacity

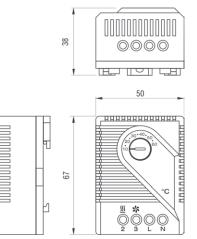
> Small hysteresis

> Change-over contact

> Clip fixing

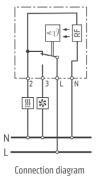
The mechanical thermostat is used for controlling heating and cooling equipment, filter fans or signal devices. The thermostat registers the surrounding air and can switch both inductive and resistive loads via snap-action contact. Functionality: The temperature setting on the scale equals to the upper switch point, which means that the NC contact opens. The temperature setting minus switch temperature difference (and tolerances) equals to the lower switch point, which means that the NC contact closes.





M Heater 🗱 Filter fan,

Cooling equipment, Signal device



TECHNICAL DATA

Switch temperature difference	5K (-3/+2K tolerance) ¹	
Sensor element	thermostatic bimetal	
Contact type	change-over snap-action contact	
Service life	> 100,000 cycles	
Min. switching capacity	10mA	
Max. switching capacity, NC	250VAC / 120VAC, 10 (4) A DC 30W	
Max. switching capacity, NO	250VAC / 120VAC, 5 (2) A DC 30W	
Max. inrush current	AC 16A for 10 sec.	
Connection ²	4-pole terminal, clamping torque 0.5Nm max.: rigid wire 2.5mm ² , stranded wire (with wire end ferrule) 1.5mm ²	
Mounting	clip for 35mm DIN rail, EN 60715	
Casing	plastic according to UL94 V-0, light grey	
Dimensions	67 x 50 x 38mm	
Weight	approx. 0.1kg	
Fitting position	variable	
Operating/Storage temperature	-45 to +65°C (-49 to +149°F)	
Operating/Storage humidity	max. 95% RH (non-condensing)	
Protection type	IP20	
Approvals	UL File No. E164102	

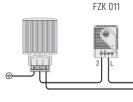
¹ If the Normally Closed contact is used, the switch temperature difference could be reduced by connecting terminal "N" (RF heating resistor). It causes the thermal feedback which is subject to surrounding conditions and thus has to be determined for each individual application.

² When connecting with wires, wire end ferrules must be used.

Thermostat

Important note: The contact system of the regulator is subjected to environmental influences, thus the contact resistance may change. This can lead to a voltage drop and/or self-heating of the contacts.

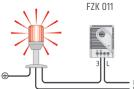
Operating voltage	Setting range
230VAC	+5 to +60°C
230VAC	+40 to +140°F
230VAC	-20 to +35°C
120VAC	+40 to +140°F
120VAC	+5 to +60°C
	230VAC 230VAC 230VAC 230VAC 120VAC



Heater

e.g. Filter fan Thermostat for cooling

e.g. Signal device Thermostat



FZK 011